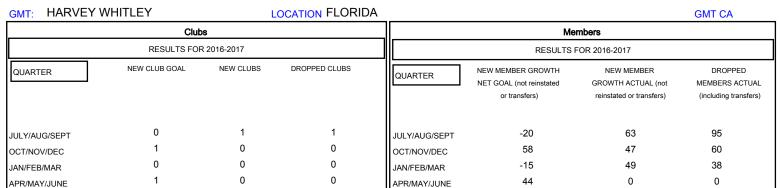
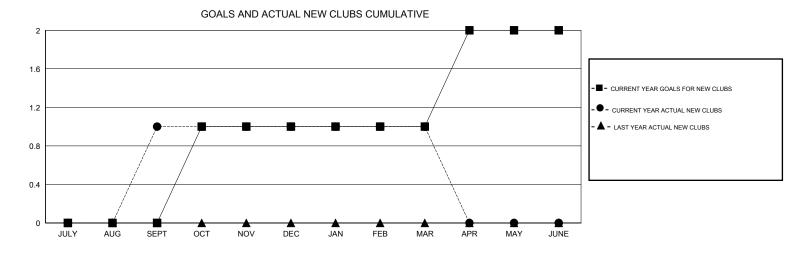


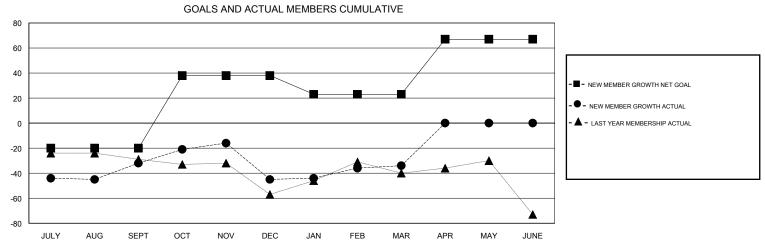
MONTHLY MEMBERSHIP PROGRESS REPORT

District 35 I

Results as of: 3/31/2017







DROPPED CLUBS: 1 DROPPED MEMBERS		37 CLUBS OF 49 ADDED 1 OR MORE NEW MEMBERS	GENDER DISTRIBU MALE FEMALE	UTION 709 (54.62%) 589 (45.38%)	
DECEASED	13	CLICK HERE FOR CUMULATIVE MEMBERSHIP DATA	TOTAL FAMILY UNIT MEMBERS		351
CLUB CANCELLED OTHER	0 179		FAMILY MEMBERS PAYING HALF DUES		179
TOTAL	192		5020		